

International Journal of Advanced Research in Computer and Communication Engineering Vol. 5, Issue 5, May 2016

# Intelligent Toll Path System Using GPS and GSM

Anandarai S<sup>1</sup>. Mohana Arasi M<sup>2</sup>

P.G Scholar, Dept of ECE, Bannari Amman Institute of Technology, Sathyamangalam, India<sup>1</sup>

Assistant Professor (Sr. Grade), Dept of ECE, Bannari Amman Institute of Technology, Sathyamangalam, India<sup>2</sup>

Abstract: Transportation has emerged as a dominant part of India. Toll plazas play a crucial role in maintaining the road transportation. At present, manual toll collection is most widely used collection method in India. It significantly requires a toll collector or attendant. Due to manual intervention, the processing time at toll plazas is highest. The project has been designed for the automation in toll tax payment using GPS and GSM Technology. Automation of toll plaza has been experimented using combination of PIC Microcontroller, IR transmitter and receiver, Global positioning system, Global system for Mobile. Implementation of automation in toll plaza enhances the monitoring of vehicles that are travelling in predestined routes. This project aims in designing a system, which automatically identifies the vehicle that advance towards the toll plazas and observes the vehicle number and the time of arrival. If matches exist between vehicle data and GPS data, then predetermined amount is automatically taken from the user account. It passes this information to avoid the Traffic congestion at toll plazas and helps in consuming less amount of fuel.

Keywords: IR Transceiver; Global System for Mobile Communication; Global Processing System; Programmable interface Controller 16f877a; Ignition Control;

#### I. **INTRODUCTION**

#### II. ANTERIOR WORK

Automation means to reduce the activities of human The system developed in this study is multitasking system labour. This means the process handled by the humans which can be used as toll as a toll path system also it can will be carried out by the machines once it is programmed also be used for vehicle tracking system. The system such a way that it reduces more amount of time and it which is currently running in our country follows each and decreases the possibility of risk factor. Overview of the every vehicle has to wait for them in a queue manner and toll booth system in late 90s is, around 90th century the the person who is responsible for collecting the toll charge toll plazas were controlled manually. Those system requires two people for opening and closing of the gate and another two are for reception of the money also data keeping etc.

Later on, in the year of 1995 the development of Express Highway Systems introduced semi-automatic toll plazas NFC stands for Near Field Communication. In this method were constructed in which data is stored in computers and there is a tag placed in vehicle which contains information operation of gate is automatic. Two persons are required for single toll plaza. Later on, the upcoming project aims in developing the human less toll plazas.

Electronic toll collection is a technology that allows the electronic collection of toll payments. The system has been overviewed by research scholars and applied in various highways and tunnels. It can observe, if the car is registered or not registered and then alert the officers of toll payment violations and debits and participating accounts.

The notable advantage of this technology is the opportunity to reduce the traffic congestion in toll plaza during festive seasons. Also this is a method by which to control complaints from motorists relevant to the Presently, the operating system which we have with us on inconveniences associated with manually payments at the tollbooths. Another obvious advantage, this method recognizes the benefit of the toll booth But our proposed system takes only 30 seconds to proceed operators.

has to collect the toll charge in a fast manner. Due to that things it occurs more errors such as manual calculation, Fuel loss and also more delays. so the system which followed now has more errors.

## **A.NFC Based Toll Plaza System**

like vehicle number. the signal continuously passed in the toll gate once the vehicle crossed the toll gate it automatically breaks the signal, suddenly it reads the information from NFC tags and then proceed the toll collection process automatically. After that it sends the acknowledgement to the user. The entire are Processed by ASP.Net

#### Drawbacks

- \* Need more time to Processing
- ••• More expensive.
- \* Short Range communication.

#### **PROPOSED APPROACH** III.

making turnpikes devours less than 3 minutes of result in period to proceed to complete collection process for one vehicle. their entire collection process also it having additional

## **IJARCCE**



International Journal of Advanced Research in Computer and Communication Engineering Vol. 5, Issue 5, May 2016

C.

advantages that the vehicles moving the same speed B. without a stop in the toll gate.

In this proposed methodology is highly recommended to reduce the time consumes for the operation due to these advantages, it indirectly produced two or more additional features such as to reduce the fuel consumption because the vehicle never stops in the toll path area also that the component which used in these systems is already installed in the maximum vehicles (GPS Tracking Unit).

The central predominant of this system is to provide a quick and safe conservation manner for toll tax collection and to manage the movement of vehicles in toll stations by Global Positioning System and Global System for Mobile Communications automatically. In this project are having three modules,

- Vehicle section: It consists of Global Positioning System receiver, Global System for Mobile Communications modem and IR receiver and Ignition Control.
- Toll Path Section: It consists of Infra-Red Transmitter, PIC 16f877a.
- Central Management Section: It includes GSM modem interfaced with PC.

**PIC microcontroller(16F877A):** Programmable interface controller is the central predominant of this system. The fundamental operation behind the controller is to provide transmission between user and vehicle section. Also it interfaced into Infra-red transmitter in toll unit for transfuse the Infra-Red signal to the IR receiver in vehicle section in order to identify the presence of vehicle in that particular location.

**GPS Receiver:** GPS stands for Global Positioning System. The GPS modem will receive the longitude and latitude positions from the satellite which is used to locate the travelling vehicle.

**GSM Modem:** GSM is the abbreviation for Global System for Mobile communication. The positions acquired by the GPS receiver will be transmitted to the central management system. From this system, a reply signal or message will be issued once the signal has been matched. **IR Transmitter and Receiver**: Infra-Red Signals are used to detect the vehicles which enter the toll gate.

## A. TOLL PATH SECTION

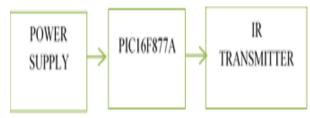


Fig.1. Block Diagram of Intelligent TollPath (Toll Path Section)

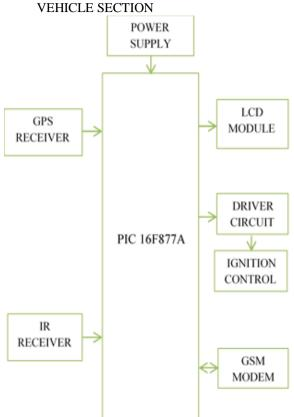


Fig.2. Block Diagram of Intelligent TollPath (Vehicle Section)

#### CENTRAL MANAGEMENT SECTION



Fig.3. Block Diagram of Intelligent TollPath (Central Management Section)

**GSM Modem:** GSM is the abbreviation for Global **Driver Circuit:** The driver circuit is used to interface the System for Mobile communication. The positions acquired PIC controller and the ignition control system.

**Ignition Control:** An ignition system is used to generate the fuel mixture for engine ignition. This Ignition control will be able to stop or control this fuel generation which ignites the engine. This happens only if the owner of the vehicle has insufficient balance to proceed.

**Central Database System:** The Central Database System is used to store the data of the vehicle that has already been registered.

The operation of intelligent toll path is defined below:

Initially, when we ignite the vehicle, the GPS will trigger the system and check the account of the owner. If sufficient balance is available, the vehicle will proceed further. If not, the ignition will automatically stop. The GPS modem will get the latitude and longitude data from



International Journal of Advanced Research in Computer and Communication Engineering Vol. 5, Issue 5, May 2016

the satellite and stores the information in the PIC Step 3: The PIC Microcontroller sends message about controller. vehicles with the help of IR receiver simultaneously. This acquired information will be transmitted to the Toll tax unit via IR transmitter. Finally, the received data will be sent to the management Centre.

The management system will again verify the received data with already stored data and vehicle ID with the help of GPS. If the data matched, then concern amount will be deduced from the bank account of the vehicle owner. If insufficient amount is detected from the account, the management centre will send a warning message which will stop the vehicle immediately. An authentication message indicating the reason for the vehicle control will be sent.

#### IV. **EXPERIMENTAL RESULTS**

The central predominant of this system is to provide a quick and safe conservation manner. The demo model of Intelligent toll path is shown below, and followed by the prototype of Intelligent toll path shown:

Step 1: The PIC Microcontroller checks the status of IR receiver and if the vehicle enters toll tax unit the IR receiver receives the signal from IR transmitter in Toll tax unit.

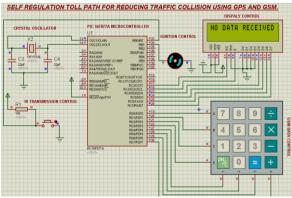
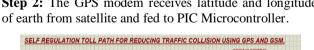
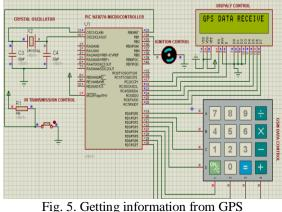


Fig. 4. Receiving signal from toll IR transmitter.





The controller will detect the incoming vehicle ID and current location to Management centre

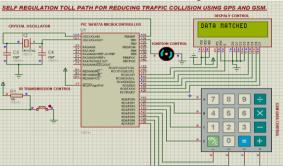


Fig. 6. Processing the acquired GPS data.

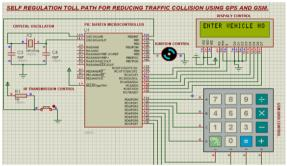


Fig. 7. Sending information to management centre.

Step 4: In management centre after processing the charges will be applied for that vehicle and amount will be reduced from the vehicle owner account.

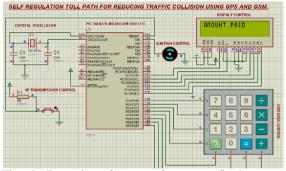


Fig. 8. Detection of amount from user; final output.

Step 2: The GPS modem receives latitude and longitude Step 5: If the account of vehicle "s owner accounts insufficient means Management centre send message to vehicle using GSM and also instruct to stop the vehicle.

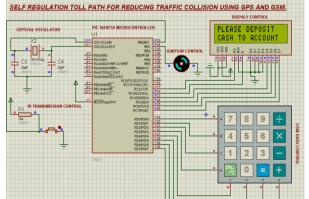


Fig. 9. Insufficient amount intimation.



International Journal of Advanced Research in Computer and Communication Engineering Vol. 5, Issue 5, May 2016

The Prototype output of Intelligent toll path are shown below:



Fig. 10. Vehicle Section Prototype




Fig. 11. Management section Prototype



Fig. 12. IR Signal Received



Fig. 13. Payment Acknowledgement

#### V. **CONCLUSION**

This proposal of Intelligent toll gate virtually implemented in this project base on the techniques such as global system for mobile communication, Infra-red Transceiver, Global positioning System.

By using this system, we will be able to avoid fuel loss, money loss, reduced time consumption, reduce traffic theft occurs.

## ACKNOWLEDGMENT

I wish to express my sincere thanks to my bellowed guide Ms. Mohana Arasi M Assistant Professor (Sr. Grade) Electronics and Communication Engineering Department for his constructive ideas, encouragement, inspirations and much needed technical support extended me to complete my project work.

## REFERENCES

- [1]. Aung Myint Win, Chaw Myat Nwe, KyawZinLatt," RFID Based Automated Toll Plaza System", International Journal of Scientific and Research Publications, Volume 4, Issue 6, June 2014.
- [2]. Priyanka Chhoriya, Govinda Paliwal, Poonam Badhan," Image Processing Based Automatic Toll Booth in Indian Conditions International Journal of Emerging Technology and Advanced Engineering Volume 3, Issue 4, April 2013 .
- [3]. Nikhil Mohan .O.K , Savita Patil ,"Near Field Communication (NFC) based Electronic Toll Collection System ", International Journal of Recent Advances in Engineering & Technology (IJRAET) Volume-2, Issue - 4, 2014.
- [4]. Pankaj Verma 1, J.S Bhatia," Design And Development Of GPS-GSM Based Tracking System With Google Map Based Monitoring", International Journal of Computer Science, Engineering and Applications (IJCSEA) Vol.3, No.3, June 2013.
- K.P.Kamble, "Smart Vehicle Tracking System", International [5]. Journal of Distributed and Parallel Systems (IJDPS) Vol.3, No.4, July 2012.
- [6]. Abdulshabaz, K. Mounika, B. Krishna, K.J.Arvind chary," Implementation of Embedded System Using RFID and Alcohol Sensor at the Toll Plaza ", International Journal of Innovative Research in Computer and Communication Engineering Vol. 2, Issue 4, April 2014.
- [7]. Kruti Sanghvi, Prof.Amol Joglekar," Automating the Payment of Toll Tax at Toll Plazas", International Journal of Computer Science and Information Technologies, Vol. 6 (3), 2015.
- [8]. Guo-Huang Hsu, Liang- Rui Lin, Rong-Hong Jan, and Chien Chen ' Design of ETC Violation Enforcement System for Non-payment Vehicle Searching", ICACT Transactions on Advanced Communications Technology (TACT) Vol. 2, Issue 1, March 2013.
- [9]. Sachin Bhosale, "Automated Toll plaza System Using RFID", ISSN: 2278 - 7798 International Journal of Science, Engineering and Technology Research (IJSETR) Volume 2, Issue 1, January 2013
- [10]. M. Hushangabade, S.V. Dhopte, "Dynamic Approach towards Toll Tax Collection and Vehicle Tracking With the Help of RFID", International Journal of Engineering and Innovative Technology (IJEIT), Volume 3, Issue 1, July 2013.
- [11]. S.Nandhini1, P.Premkumar2," Automatic Toll Gate System Using Advanced RFID and GSM Technology", International Journal of Advanced Research in Electrical, Electronics and Instrumentation Engineering (An ISO 3297: 2007) Certified Organization) Vol. 3,Issue 11, November 2014.
- [12]. Priyanka Sharma and Vivek Sharma, "Electronic toll collection technologies: A state of art review", International Journal of Advanced Research in Computer Science and Software Engineering, Volume 4, Issue 7, July 2014.
- [13]. M. M. Shidore, S. P. Narot, "Number Plate Recognition for Indian Vehicles", in IJCSNS, Vol 11 No.2, Feb. 2011.

## BIOGRAPHY



Anandaraj received the B.E. degree in Electronics and Communication Engineering from Paavai Engineering College, Namakkal, Tamilnadu, India and Post Graduate degree in Embedded Systems from Bannari Amman Institute of

congestion also able to trace the car immediately during Technology. His research and academic interests include Communication Engineering and Embedded Systems.